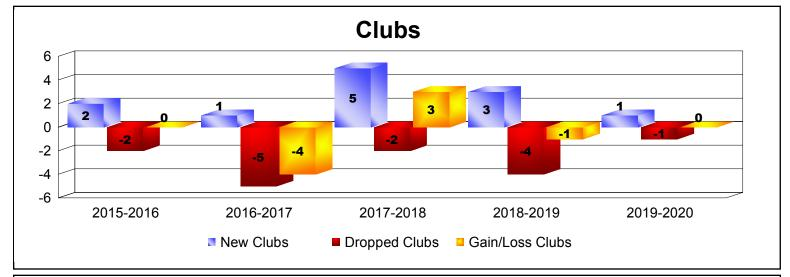
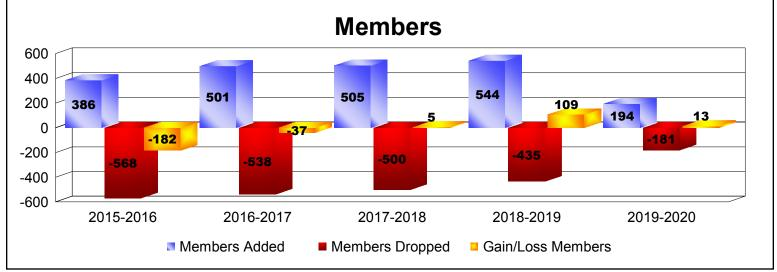
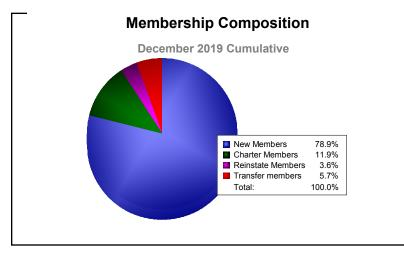
District 108 YA

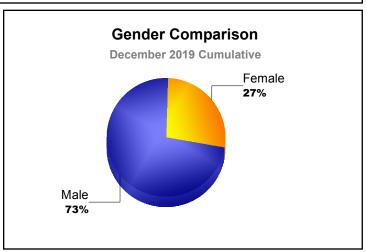
As of December 2019 Cumulative

Year	New Clubs	Dropped Clubs	Gain/ Loss Clubs	New Members	Charter Members	Reinstate Members	Transfer Members	Total Member Added	Total Members Dropped	Gain/ Loss Members
2015-2016	2	-2	0	248	55	34	49	386	-568	-182
2016-2017	1	-5	-4	382	25	69	25	501	-538	-37
2017-2018	5	-2	3	297	150	37	21	505	-500	5
2018-2019	3	-4	-1	392	84	46	22	544	-435	109
2019-2020	1	-1	0	153	23	7	11	194	-181	13
Average	2	-3	0	294	67	39	26	426	-444	-18









MBR0065 Page 1 of 1 1/6/2020 4:32:34AM